



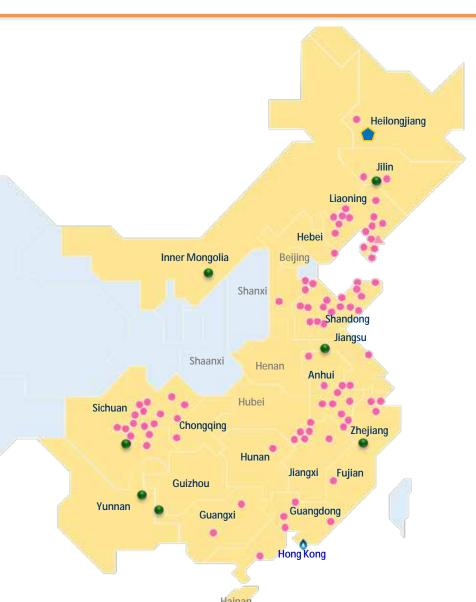


### Disclaimer

This presentation and subsequent discussion may contain certain forward-looking statements. These forward-looking statements reflect the company's view on some future events and involve known and unknown risks and uncertainties and other factors which may cause actual performance and development differ materially. Past performance cannot be relied on as a guide for future performance.



## Territorial Coverage As of Jul 31, 2014



8 projects added, total 95 projects in 18 provincial regions



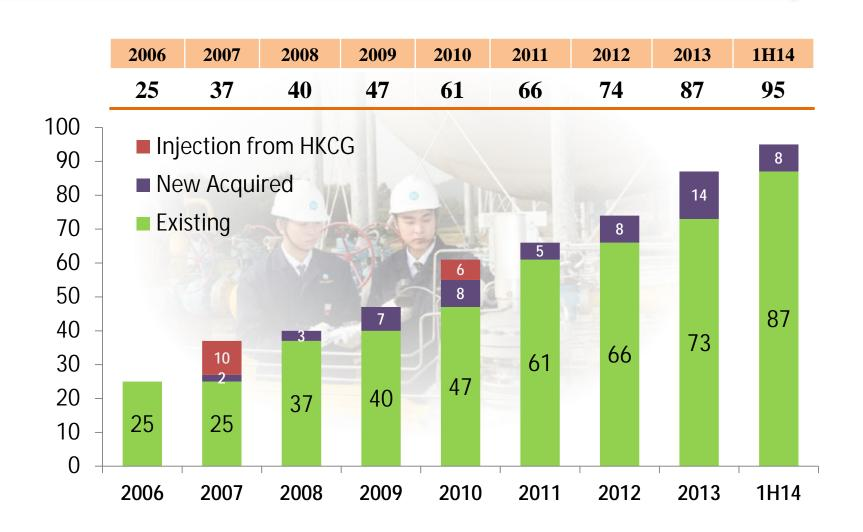


## 2014 New Projects





### **Number of City-gas Projects**









### First Half Highlights

# Operating Profit HK\$612Mn 633% After Tax



Gas Sales Volume

**n**13%

3.3Bn m<sup>3</sup>

**Project Number** 

+8\*

Total 95

Customer Number

+418,300\*

8.9Mn

<sup>\*</sup> Compared with 2013 Year End



# Results Highlights (Financial)

(HK\$Mn)	1H13	1H14	Change
Turnover Gas Sales Connection Fees	2,394 568	3,030 644	+27% +13%
	<u>2,962</u>	<u>3,674</u>	+24%
<b>Operating Profit After Tax</b>	459	612	+33%
Exchange Gain/(Loss)	74	(144)	
Profit attributable to shareholders	533	468	-12%
Basic EPS (HK cents per share)	20.51	17.90	-13%



### **Key Balance Sheet Items**

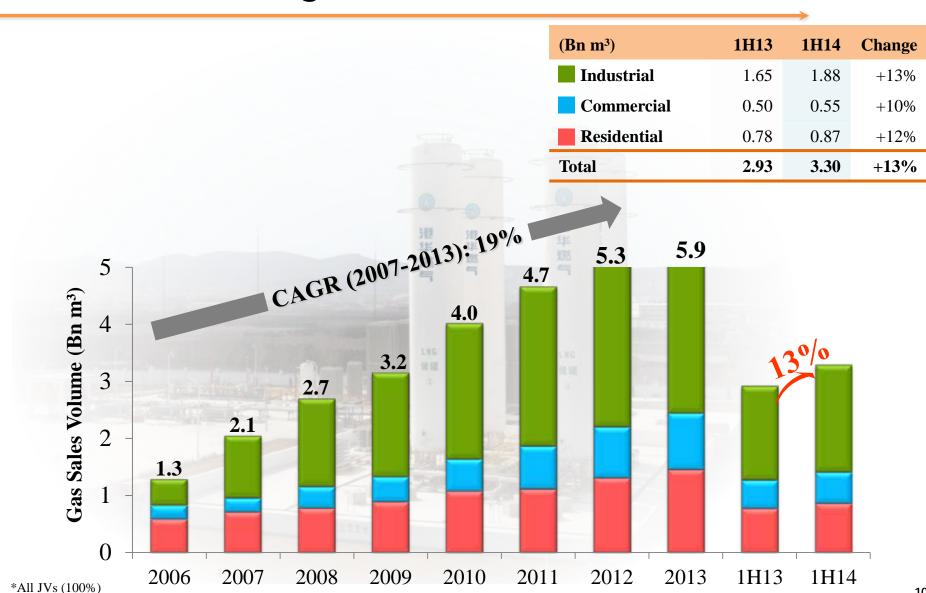
(HK\$Mn)	Y.E.2013	1H2014	Change
<b>Total Assets</b>	25,629	26,727	+4.3%
<b>Total Liabilities</b>	12,150	13,135	+8.1%
Total Equity	13,478	13,592	+0.8%
Gearing Ratio*	20.9%	24.2%	

#### Note:

<sup>\*</sup> Definition of Gearing Ratio: Net Debt excluding HKCG loans ("ND") to equity attributable to shareholders plus ND



### **Growing Gas Sales Volume**





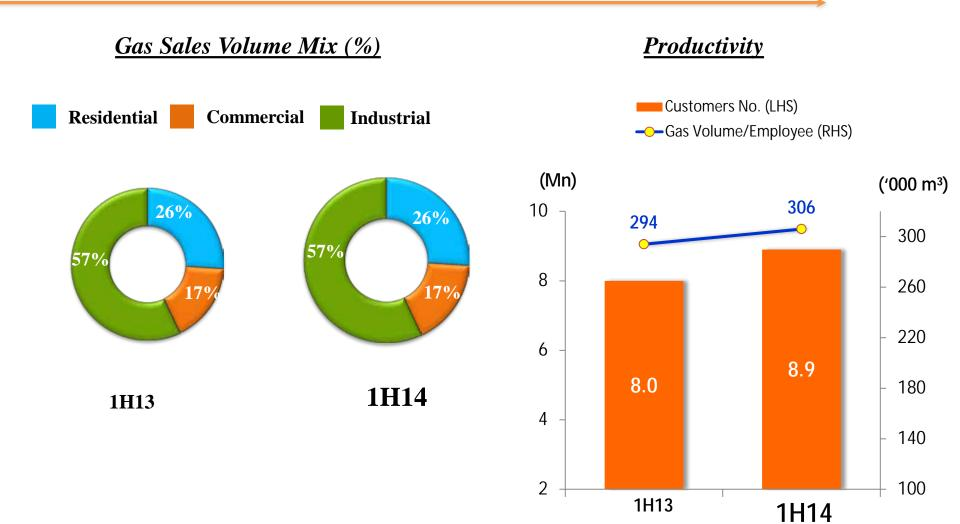
### Gas Sales Volume of JVs

Volume (Mn m <sup>3</sup> )	1H13	1H14	Change
Subsidiaries	766	867	+13%
JCEs & Associates	1,545	1,747	+13%
Chengdu JV	616	682	+11%
Total	2,928	3,296	+13%
<b>Excluding Chengdu</b>	2,311	2,614	+13%

Note: Chengdu JV with 13% shareholding is classified as financial investment



### **Operational Highlights**



<sup>\*</sup> All JVs (100%)



### 2<sup>nd</sup> NG Gate-Price Adjustments

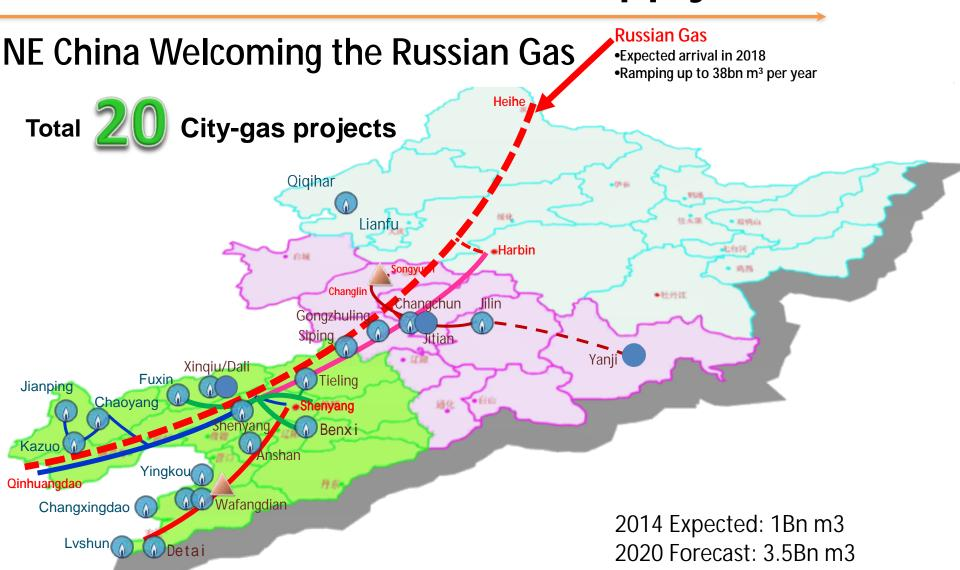
- Effective 1 September 2014
- Affect Non-residential customers

- Maximum Rmb0.4/m3 on Existing Gas Volume
- 52 JVs Affected out of 93

Around 16% gas volume affected in 2014

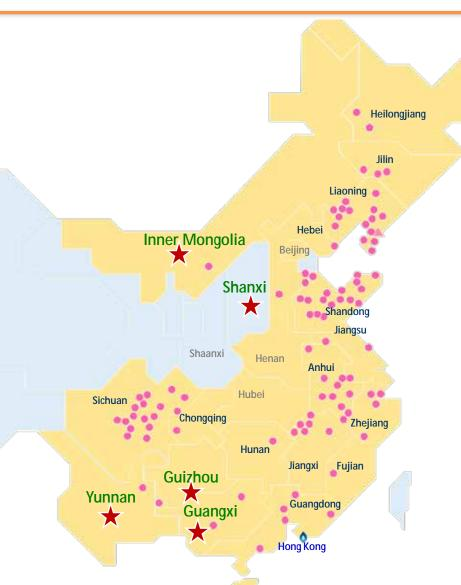


### Sino-Russian Gas Supply





### Our Business: Expanding Coverage



 $_{\circ}$  Target: 10 new projects / year

Penetration into neighboring cities

Focusing in new territories:

Inner Mongolia

-- Shanxi

-- Guangxi

-Guizhou

-- Yunnan